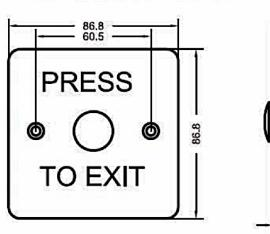
# 

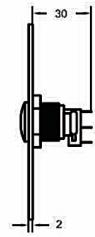
## **PB22 Push Button Switch**

The PB22 is an European standard push button switch, designed with a stainless steel faceplate. It can be integrated with access control system, allowing door exit by momentarily activating or deactivating the electric locking device.

### **Packing List**

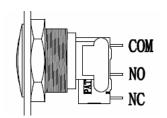
- 1. PB22 push button switch x 1
- 2. Back box x 1
- 3. Phillips screws x 2





### Contacts

- To set a normally closed switch, connect the wires of access control system to the COM and NC pins of the push button switch.
- To set a normally opened switch, connect the wires of access control system to the COM and NO pins of the push button switch.



#### **Specifications**

Push Button Switch	Dry contact, 5A / AC 125V or 3A / AC 250V
Operating Temperature	-5°C ~ 50°C (23°F ~ 122°F)